CRANE CONTROL

Crane Control Class 6815

Catalog

03



CONTENTS

Description	.Page
Type A Lifting Magnet Controllers	92
Type M Lifting Magnet Controllers	95
Magnet Controller Pilot Devices	98



Crane Control Class 6815 Type A Lifting Magnet Controllers

Class 6815 Type A130 Controller

TYPE A LIFTING MAGNET CONTROLLERS FOR 31 TO 130 AMPERE GENERATOR POWERED MAGNETS

Pricing and Ordering Information

Typical applications include crawler cranes, mobile cranes, locomotive cranes, and DC-powered overhead travelling cranes.

For rectifier-powered magnets, such as on AC cranes, select a Type M controller

- Line-Arc® Type M mill-type contactors
- Reliable, simple circuitry, easy to maintain
- Adjustable reverse current by rheostat inside the enclosure

Controller for Use With DC Generator Supply Only

VDC	Cold Magnet Current (A)	Indoor/Outdoor Type 3R Enclosure		
VDC	Cold Magnet Current (A)	Туре	Price	
230	31-80	AW80	\$ 6030.	
230	81-130 ▲	AW130	6722.	

▲ 50-130 A range if generator is 20 kW or larger.

Modifications

Form No.	One modification from each group is available in the same controller.			
X11	Electrical interlocks on lift contactor, single-pole double throw, with 1.1 A break rating on 230 VDC, wired to terminal block for customer's use.	\$ 341.		
R30 †	Booster (over-excitation) relay provides a limited-time contact closure at the start of each lift, for connection to a customer's generator shunt field circuit equipped for 275 V "pickup" and 190 V "carry," in order to increase all-day lifting efficiency. A Class 6815 Lift-Drop master switch or pushbutton station (or equivalent 230 VDC-rated pilot device) is required.	638.		
R33 †	Booster with 12 VDC pilot relays. Provides a contact closure same as R30 above, but includes Lift-Drop pilot relays designed for use with low-voltage 1-N.O. momentary-contact Lift-Drop pushbuttons and a separate control source from customer's 12 V battery.	1377.		
R34 †	Booster with 24 VDC pilot relays. Same circuit as R33, but designed for a 24 V battery.	1377.		

[†] All booster (over-excitation) relay modifications require additional generator field circuitry and resistors properly matched to the generator. Square D is not in a position to specify or furnish this equipment. Therefore, controllers with booster relay modifications are recommended only to qualified crane manufacturers, or for replacement of existing booster-equipped controllers.

Pilot devices

Use Lift-Drop pushbutton station or master switch.

Ordering Information Required:

- 1. Class
- 2. Type
- 3. Form number

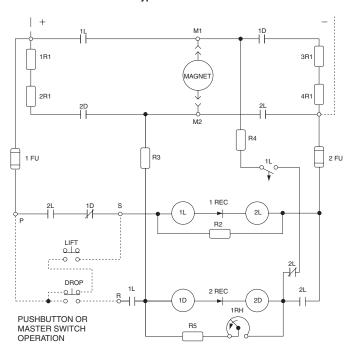




TYPE A LIFTING MAGNET CONTROLLERS FOR 31 TO 130 AMPERE GENERATOR POWERED MAGNETS

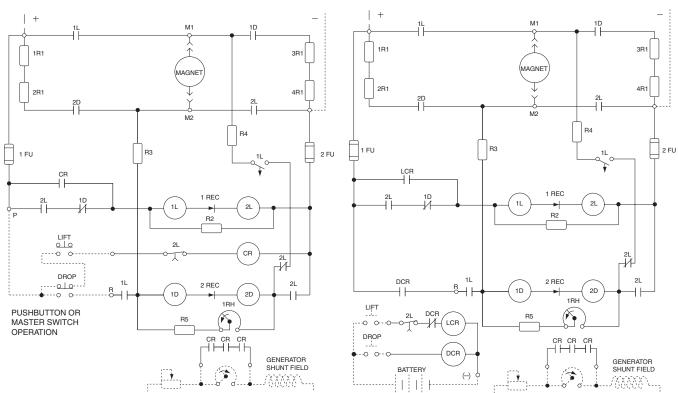
Elementary Wiring Diagrams

Standard Type A Controller



Type A Form R30 Controller

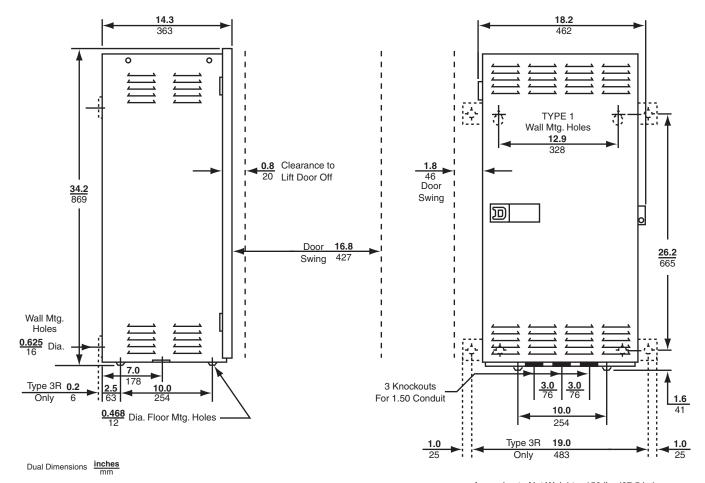
Type A Form R33 & R34 Controllers



Crane Control Class 6815 Type A Lifting Magnet Controllers

TYPE A LIFTING MAGNET CONTROLLERS FOR 31 TO 130 AMPERE GENERATOR POWERED MAGNETS

Approximate Dimensions and Weights



Approximate Net Weight - 150 lbs (67.5 kg)



Crane Control Class 6815 Type M Lifting Magnet Controllers

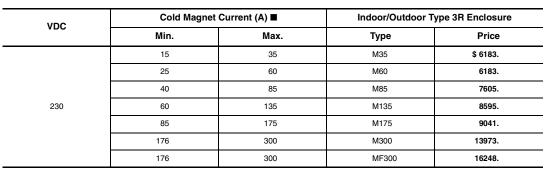
TYPE M LIFTING MAGNET CONTROLLERS FOR 15 TO 175 AMPERE MAGNETS

Pricing and Ordering Information

For use with rectifier or generator power source on AC or DC cranes.

- Line-Arc® Type M mill-type contactors
- Tab-Weld® mill-type discharge resistor
- · Reverse-current adjustable within enclosure
- Reverse-current monitor light for optimum clean-drop adjustment
- Rectifier or generator power source is completely isolated from magnet discharge





- Consult factory for fanning applications.
- For magnets with less than 15 A or greater than 175 A cold magnet current, consult factory.

Pilot Devices

Class 6815 Type M135

Controller

Use Lift-Drop push button station or master switch.

Modifications

Form No.	n No. One modification from each group is available in the same controller.			
X11	Electrical interlocks on lift contactor, single-pole double throw, with 1.1 A break rating on 230 VDC, wired to terminal block for customer's use.	\$ 341.		
R30 †	Booster (over-excitation) relay provides a limited-time contact closure at the start of each lift, for connection to a customer's generator shunt field circuit equipped for 275 V "pickup" and 190 V "carry," in order to increase all-day lifting efficiency. A Class 6815 Lift-Drop master switch or pushbutton station (or equivalent 230 VDC-rated pilot device) is required.	638.		
R33 †	Booster with 12 VDC pilot relays. Provides a contact closure same as R30 above, but includes Lift-Drop pilot relays designed for use with low-voltage 1-N.O. momentary-contact Lift-Drop pushbuttons and a separate control source from customer's 12 V battery.	1377.		
R34 †	Booster with 24 VDC pilot relays. Same circuit as R33, but designed for a 24 V battery.	1377.		

All booster (over-excitation) relay modifications require additional generator field circuitry and resistors properly matched to the generator. Square D is not in a position to specify or furnish this equipment. Therefore, controllers with booster relay modifications are recommended only to qualified crane manufacturers, or for replacement of existing booster-equipped controllers.

Ordering Information Required:

- 1. Class
- 2. Type
- 3. Form

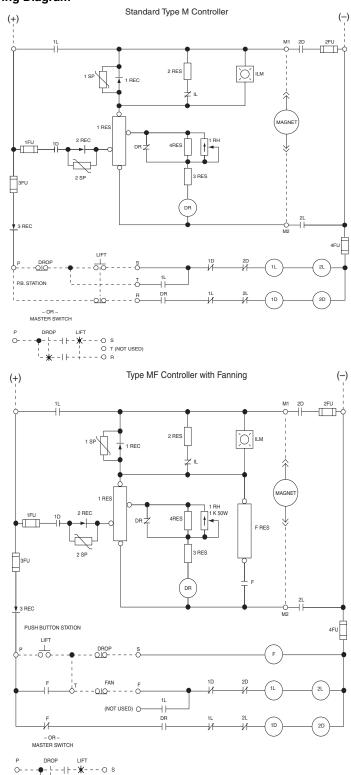
CP9B Discount Schedule



Crane Control Class 6815 Type M Lifting Magnet Controllers

TYPE M LIFTING MAGNET CONTROLLERS FOR 15 TO 175 AMPERE MAGNETS

Elementary Wiring Diagram



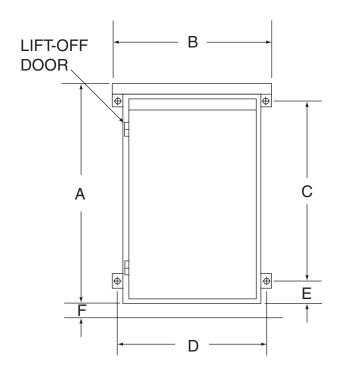


- - ·O (NOT USED)

Crane Control Class 6815 Type M Lifting Magnet Controllers

TYPE M LIFTING MAGNET CONTROLLERS **FOR 15 TO 175 AMPERE MAGNETS**

Approximate Dimensions and Weights



Magnet Controller Class 6815 Type		Overall			Wall Mounting Holes			Minimum		
	Approx. Weight Ibs (kg)	Height	Width	Depth	Door Swing	Diameter	С	D	E	Clearance Required for Ventilation
			Α	В						
M35, M60	101 (45.5)	29.00 737	20.38	11.73	18.00	<u>.44</u> 11	24.00	19.38	3.21	1.50
MF35, MF60	104 (46.8)		518	298	457	11	610	492	82	38
M85	158 (71.1)									
M135	175 (78.8)	37.30 947	24.20 615	13.90 352	20.70 526	<u>.44</u> 11	29.50 749	23.00 584	3.20 81	None
M175	175 (78.8)									
MF85	208 (93.6)	43.30 1100								
MF135	225 (101.3)		24.20 615	13.90 352	20.70 526	<u>.44</u> 11	35.50 902	23.00 584	3.20 81	None
MF175	225 (101.3)	0.0								

Dual Dimensions: inches mm



Crane Control Class 6815 Magnet Controller Pilot Devices

PRICING AND ORDERING INFORMATION

Class 6815 master switches and push button stations are designed for use with Square D magnet controllers on 230 VDC. They should not be used with other controllers or on other applications.

Type MG1

Lever Type Lift-Drop Master Switch - Type MG1

- NEMA 1 enclosure
- · Double-pole overlapping contacts
- · Horizontal or vertical mounting

Lift-Drop Master Switch			
Туре	Price	Discount Schedule	
MG1	\$ 446.	CP9B	

Push Button Station - Type KYK312

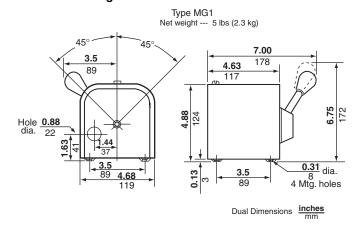
- NEMA 12 enclosure
- · Mushroom Head operators
- · Horizontal or vertical mounting

Push Button Station				
Class	Туре	Price	Discount Schedule	
9001	KYK312	\$ 243.	CP1	



Type KYK312 Lift-Drop

Approximate Dimensions and Weights



Ordering Information Required:

- 1. Class
- 2. Type

These products for lifting magnet service are also available. Consult factory for price and delivery:

- Class 6820 Manual-Magnetic Disconnect Switches
- Class 6823 Fusible Manual Disconnect Switches
- · Class 6825 Power Conversion Units



Discount Schedule

