Crane Control Class 9999

Catalog

03



CONTENTS

Description	Page
User Modification Kits	
General Information and Pricing	158



The Electric Controller and Manufacturing Company, LLC

FOR CLASSES 7004 AND 8503 TYPE M CONTACTORS

Electrical Interlocks, Mechanical Interlocks, Arc Suppressors

Class 9999 user modification kits can be added to the Class 7004 and Class 8503 Type M contactors used in DC starters and AC and DC crane and mill control panels. The kits include all necessary mounting hardware and illustrated installation instructions.

Electrical Interlocks



Class 9999 Type MX11 Electrical Interlock Kit



Class 9999 Type MM2 Mechanical Interlock Kit



Class 9999 Al1 Arc Suppressor

Control circuit interlocks are available as units of one normally open and one normally closed contact. On each single pole normally open or normally closed contactor a maximum of two interlock kits can be used. For maximum number of accessories or accessory combinations, refer to Class 7004 catalog sheets. Interlock kits include the movable and stationary contacts plus all necessary hardware for mounting.

Kit Description	Contactor Size	Туре	Price ◊
1 Normally Open & 1 Normally Closed	1 to 8	MX11	\$ 140.

Mechanical Interlocks

A horizontal mechanical interlock is available for use between two single pole, normally open or two double pole, normally open tied contactors mounted side by side. This interlock prevents the two contactors from opening simultaneously.

Kit Description	Contactor Size	Туре	Price ★
Mechanical Interlock	1& 2	MM1	\$ 153.
Mechanical Interlock	3 & 4	MM2	153.
Mechanical Interlock	5 & 5A	MM3	216.
Mechanical Interlock	6 & 6A	MM4	270.
Mechanical Interlock	8	MM5	318.


Arc Suppressor

The Class 9999 Al1 arc suppressor is designed to reduce arcing of pilot devices in DC inductive control circuits of 250 VDC or less.

Class 9999 Type Al1 Arc Suppressor

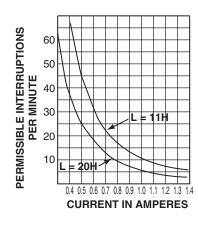
Туре	Price ★
Al1	\$167.

The Al1 arc suppressor will limit the inductive voltage surge to a maximum of 600 VDC when applied in accordance with the application chart. When applying the arc suppressor to a circuit, two factors must be considered – the current drawn by the inductive load and the number of times per minute that the load will be interrupted. Once these two factors are determined, the application is checked against the application chart. The chart shows the maximum interruptions per minute that the arc suppressor can handle at a given current. As long as an application falls below the curve, the arc suppressor will handle the load. The arc suppressor is connected in parallel with the inductive load and is in the circuit at all times.

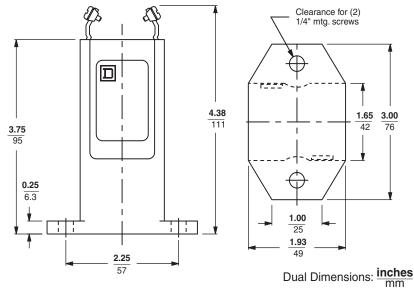




Application Chart for Al1 Arc Suppressor



APPROXIMATE DIMENSIONS AND WEIGHTS



Net Weight - 1 lb (0.45 kg)

Ordering Information Required:

- 1. Class
- 2. Type





Class 9999 Type MT2 Tie Bar Kit



Class 9999 Type ML1 Lug Kit



1. Class 2. Type

Class 9999 Type KX3 Contact Kit



Class 9999 Type KX5 Contact Kit

FOR CLASS 7001 TYPE K RELAYS AND CLASSES 7004 AND 8503 TYPE M CONTACTORS

Tie Bar - Power Lugs - Control Circuit Contacts

Tie Bar

Applications requiring double pole normally open Type M contactors can be met by supplying single pole normally open contactors with tie bars. The tie bar is made from an insulating material and connects the armatures of the contactors together. For double pole contactors, it is recommended that the operating coils be connected in series. Each coil should be rated for one half of line voltage.

For Use With Class 7004 DC & 8503 AC Contactors

Kit Description	Contactor Size	Туре	Price †
Tie Bar Kit	1& 2	MT1	\$ 54.
Tie Bar Kit	3 & 4	MT2	54.
Tie Bar Kit	5 & 5A	MT3	54.
Tie Bar Kit	6 & 6A	MT4	90.
Tie Bar Kit	7 & 8	MT5	90.

Power Lugs for Type M Contactors

Type M contactors are furnished without power lugs. A kit is available consisting of lugs and hardware for mounting on Size 3 and larger contactors. No power lug kits are available for the NEMA Size 1 and 2 contactors. These contactors are designed to use lugs supplied by the user.

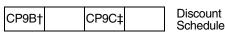
Kit Description		Contractor Sizo	Contactor Size Type 🔺	Size Type A Price †
Min. Wire Size	Max. Wire Size	Flice		
#8	#00	4	ML1	\$ 54.
#0	300 MCM	5 & 5A	ML2	90.
250 MCM	500 MCM	6, 6A, 7 & 8	ML3	207.

Contains four clam shell type lugs. For copper conductors only.

Control Circuit Contacts for Class 7001 Type K Relays

Description	For Use on Relay Type	Туре	Price ‡
1 N.O. and 1 N.C. Contact	KG, KE, KI, KP	КХЗ	\$ 116.
1 N.O. Contact	KF	KX4	302.
1 N.C. Contact	KF	KX5	302.

Ordering Information Required:



CONTROL